


Look at each picture. Circle the letter that makes the ending sound.



Match each alphabet with the picture that begins with that alphabet.



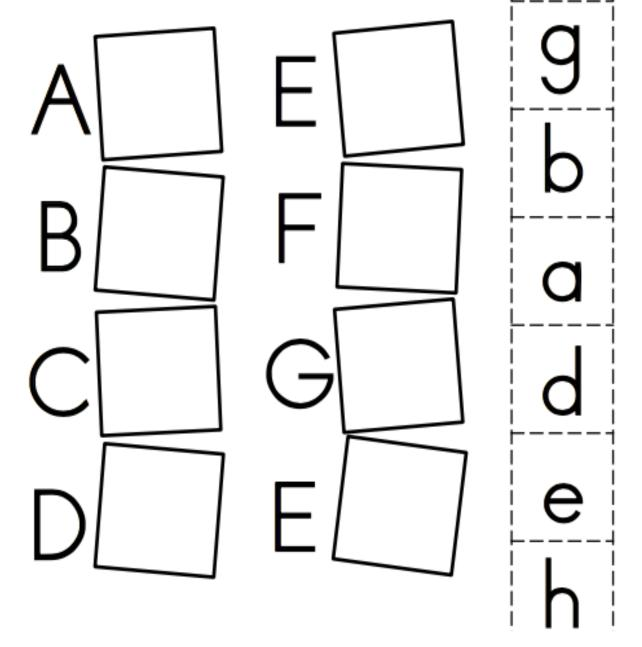
Join the dots and colour the picture.




Cut and Paste Alphabet Match

Cut out the lowercase letters.


Paste them by the matching uppercase letters.



Write the missing alphabets.



Join each letter to the picture with same beginning sound.




F



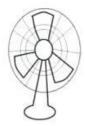
В



Н



А



Trace and write.

A	A	A	A	A	N				
В					\bigcirc				
C	0	0	0		Р				
\square					Q				
E					R				
F					S	00	00	0	0
G	0	0	0		T				
\Box									
Ι			1	ļ	\bigvee	\sim		\bigvee	V
				<u>(</u>	W	W	\bigvee	\mathbb{W}	W
K	K	K	K		X	X	X	X	X
L					Y	Y	Y	Y	Y
M	M	M	M		Z	<u>/</u>	<u>/</u>	<u>/</u>	<u>/</u>


Write the number in the box which comes "BETWEEN" the letters.




A Uppercase L	E	I	M	Q	U	Y
В	F	J	Ν	R	V	Ζ
С	G	K	0	S	W	
D	Н	L	P	T	Χ	
Lowercase L	etter Recogni	tion				
a	е	i	m	q	u	У
L	t	:	_	_		_

What letter is missing?

A		С		Е	
	N	О			R
G			J		L
	V	W		Y	Z
	Q	R	S		U
D		F	G	Н	
J		L		N	О



Circle two objects that start with the same letter.



Circle the matching lowercase letter in each row.						
S	С	S	е	h		
L	٧	n	b			
М	а	m	е	С		
Ν	d		t	n		
0	b	m	0	а		
R	е	r	f	Z		
Q	h	q	b	0		
Р	٧	а	0	р		

Letters Before Worksheet

Look at the letters in the boxes below. Then fill in the letter that comes before the others.

